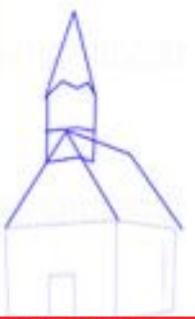
Year 2 Art and Design Autumn Term Drawing in our Locality St. Gregory's Church



Linked with Geography studies on our locality, we will make observational drawings of the classroom and make drawings to show light and dark. We will investigate texture when exploring our school grounds. An extension to our learning, is to visit and draw St. Gregory's Catholic Church. Moving on to the design aspect, we will study the Chorley badge and make simple marks using a foam template when creating a new badge for school.





Design - focus



We will create a new school badge

Using foam templates, we will make careful markings with a pencil.

We will roll the pattern and print.



Observe, tone (light/dark), shade, rub, smudge, shape, form, printing, roller, pattern, repeated and texture.


Key vocabulary

YEAR 2 ART and DESIGN **SPRING TERM ABORIGINAL ART**



Studying aboriginal art, we will respond to photographs and observe what we can see in them. We will then create our own drawings and paintings in the aboriginal style of cross-hatching, symbol marking, naturalistic and dot painting. We will use a graphics art application to create digital aboriginal art.





0

Compsite, stone, well, hole or rock

Water, a rainba a snake, lightning

cliff or honey store

Travelling sign with

resting place

602

Two men sitting

ZOE

Sitting down place

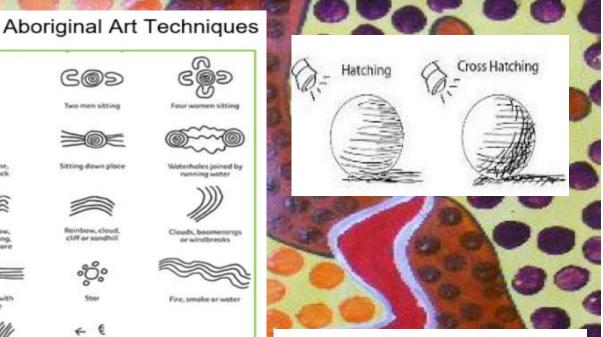
Rainbow, cloud cliff or sondhill

တို့

running woter

Clouds, boomerongs or windbreaks

Fire, smake or water



Key vocabulary

Cross hatching

Symbols

Naturalistic (X-ray art)

Dots

Printing

<mark>Year 2 Summer</mark>

Art and Design Beach Collage

- Key Learning:
- Composition: where to place the tide and horizon lines.
- Texture: Pupils will use a range of materials to replicate the textures found at the seaside.
- Shading: Pupils will use watercolour paints to create shades, tints and hues of the sea.
- Painting: Pupils will paint over their textured drawings to complete their picture.
- Collage: Children add objects to their picture.

by Vincent Van Gogh